

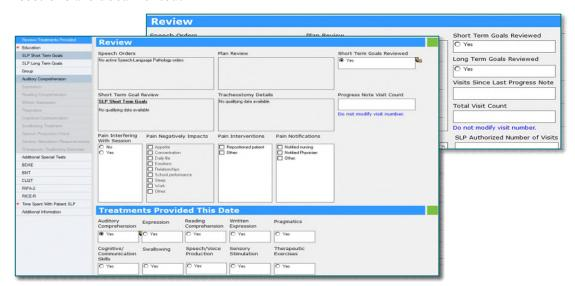
From the Office of Clinical Informatics Cerner Millennium Speech Therapy Optimization June 6, 2023

Cerner has updated PowerForm content used by Speech Therapists. The PowerForms documented by Speech Therapists have been updated to align with Cerner enhancing the workflow for the therapist. The updates include changes to the dropdown options content, including the order the dropdown options appear, changes to grids, removal of some documentation fields, addition of new documentation throughout the PowerForms, and some new sections.

Outpatient Daily, Inpatient Daily, and Progress Note Documentation Forms

- > Review/Treatments Provided Section
 - Click **Yes** in **Short-** or **Long-Term Goals Reviewed** to open the **SLP Short-** or **Long-Term Goals** section for documentation.
 - Treatment sections are accessed from Treatments Provided This Date subsection.
 - Select the desired treatment to be documented and the section will open.

 - Select the next treatment to be documented and continue this process until all applicable treatment sections are documented.



NOTE: Once a section has been documented, it can be opened for review or further documentation from the section menu on the left.

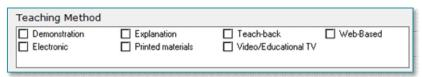
NOTE: Total Visit Count and Visits Since Last Progress Note on the Outpatient Therapy forms will not be accurate on existing patients. The counter is unable to look back at previously documented forms. New patients on or after this implementation will display an accurate visit count.

Assessment Section

- The **Assessment** section has been removed from the **SLP Outpatient Communication Evaluation** and **SLP Inpatient Communication Evaluation** forms. The following documentation has been added to the **Plan** section from the **Assessment** section.
 - Rehab Prognosis formerly Rehabilitation Potential
 - Prognosis Fair Due To
 - Prognosis Guarded Due To
 - Clinical Assessment Summary
 - Treatment Recommendations

Education Section

- > Responsible Learner Present for Session replaces Responsible Learner(s) Present.
- > Additional Learners(s) Present replaces Primary Learner(s) Present.
- > Teaching Method
 - Updated options.



- ➤ **Document learning evaluation for Responsible Learner(s)** grid has a **Comment** column which replaces the **Written Information** column.
 - Grid columns are in a different order.
 - Education topics remain the same.



- ➤ Home Program/Education has been added.
 - **Med-Bridge codes** and other education provided can be added here.





Hearing Screening Section

Case History grid columns now lead with the Yes column.

Case History Yes No Notes

Additional Special Tests Section

Renamed from Special Tests.

Speech Production Section

- Several documentation fields have been renamed.
 - Articulation Precision formerly Phoneme Production
 - Voice Production formerly Vocal Pitch
 - Voice Intensity formerly Loudness

Repetition/Time Column in Various Grids


- ➤ The **Repetition/Time** column has replaced the **Repetition/Time/Percentage** column.
 - **Percentage** can be documented in **Repetition/Time** column by adding a % symbol after a number.

Dentition, Upper

Natural teeth
Denture plate
Incomplete dentition
Edentulous
Partials
At Bedside/Available

Oral Mechanism Exam Section

- ➤ Documentation formerly located in the **Oral Structure/Function** section are within **Oral Mechanism Exam**.
 - Dentition is split into Dentition, Upper and Dentition, Lower and offers more dropdown options.
 - **Dentition** grid is new.
 - Labial/Structure/Function grid contains Structure, Symmetry, Tone, and Gross Sensation which were previously individual documentation fields.



Labial Movement is where Isolated
 Movements and Repetitive Movements are
 documented, including Range, Strength, and
 Rate.



Dentition, Lower

Natural teeth
Denture plate
Incomplete dentition
Edentulous

Dentition Adequate for Speech Dentition Adequate for Chewing Requested to be pro

Reduced

☐ Ill fitting
☐ Poor condition
☐ Chooses not w

Requested to be provided

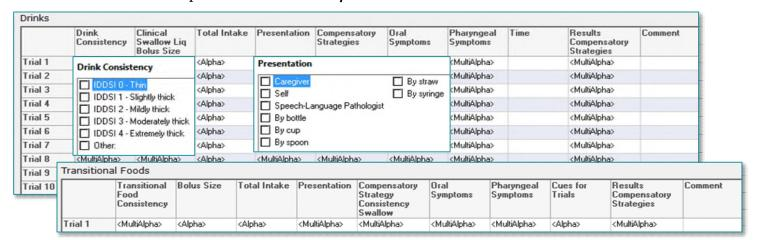
Dentition

☐ III fitting ☐ Poor condition

From the Office of Clinical Informatics Speech Therapy Optimization June 6, 2023 Page 4 of 7

Clinical Swallowing Exam, Swallowing Exam, and Swallowing Treatment Sections

- Drinks is replacing the name of the Liquid Viscosity grid and Transitional Foods replaces the name of the Consistency grid.
 - Up to ten individual **Trials** can be documented.
 - Drink Consistency and Transitional Food Consistency use IDDSI language.
 - Presentation replaces Administered By.



Time Spent with Patient SLP

➤ Cognitive Performance has been moved to the Timed Codes section and renamed Standardized Cognitive Performance Testing.

Modified Barium Swallow Study Form

- Pre-Assessment
 - Current Home Diet and Current Home Liquids use IDDSI language.
- ► **Home Environment II** is a new section for this form.
- Pharyngeal Phase
 - **Drinks** replaces the name of the **Liquid Trials** grid.
 - **Stasis** column has been added to the **Drinks** grid.
 - **Transitional Foods** grid replaces the name of the **Consistency** grid.

	tion for Speech Generating AAC Device - Firs 12607) (ref)
	ion for Speech Generating AAC Device - nal 30 Minutes (92608) (ref)
Assessi	ment of Aphasia, Per Hour (96105) (ref)

Stasis

☐ Mild ☐ Moderate

Severe
Vallecula

☐ Pyriform ☐ Other:

SLP Outpatient Certification Letter

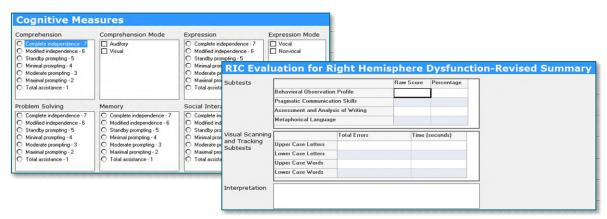
- > Physician Certification section
 - Number of Visits this Interval
 - Document how many visits are being requested for this interval.



- Plan section
 - Certification Letter Time Interval
 - Document the amount of time there will be between certifications.
- > SLP Long Term Goals section
 - **Cognition-Communication Scores** subsection has been added for documentation of cognition and communication goals.

New Sections

- **Cognitive Measures** and **RICE -R** sections have been added to:
 - SLP Outpatient and Inpatient Communication Evaluation
 - SLP Outpatient and Inpatient Daily Documentation
 - SLP Outpatient and Inpatient Progress Note



- RBMT (Rivermead Behavioral Memory Test) has been added to:
 - SLP Outpatient Communication Evaluation
 - SLP Outpatient Daily Documentation
 - SLP Outpatient Progress Note

Raw Score		Screening Score 10, 11, 12 7, 8, 9	Level of Memory Function Normal Poor memory
Level of Memory	O Normal O Poor memory	3, 4, 5, 6 0, 1, 2	Moderately impaired Severely impaired
	O Moderately impaired	Profile Score 22, 23, 24	Normal
	O Severely impaired	17-21 10-16 0-9	Poor memory Moderately impaired Severely impaired
Interpretation			

From the Office of Clinical Informatics Speech Therapy Optimization June 6, 2023 Page 6 of 7

Pediatric Forms

- > SLP Pediatric Development Evaluation has been renamed to SLP Pediatric Evaluation.
- > Birth and Developmental History section has been added to the SLP Pediatric Evaluation form.
- Expressive One-Word Vocabulary Test and Ross Information Processing Assessment -Primary sections have been added to:
 - SLP Pediatric Evaluation
 - SLP Pediatric Daily Documentation
 - SLP Pediatric Progress Note

Expressive	e One-Word	Vocabulary	Test
Age Equivalent			
Percentile Rank			
Standard Score			
Interpretation			

	Percentile Rank	Standard Score
Immediate Memory		
Recent Memory		
Recall of General Information		
Spatial Orientation		
Temporal Orientation		
Organization		
Problem Solving		
Abstract Reasoning		
Interpretation		

- ➤ Woodcock Johnson Test has been added to:
 - SLP Outpatient Communication Evaluation
 - SLP Pediatric Development Evaluation
 - SLP Outpatient and Pediatric Daily Documentation
 - SLP Outpatient and Pediatric Progress Note

<u>Changes to the SLP Inpatient and Outpatient Treatment</u> <u>Discharge Summary Forms</u>

> **Swallow Treatment** section has been removed. The documentation in this section is duplicative of the documentation in the **Clinical Swallow Evaluation** section.


NEW: SLP Outpatient Discharge Summary and Inpatient Discharge Summary Forms

NOTE: The current SLP Inpatient Discharge Summary and SLP Outpatient Discharge Summary forms are renamed SLP Inpatient Treatment Discharge Summary and SLP Outpatient Treatment Discharge Summary.

➤ There will be two options for completing a discharge summary.

Option 1:

- The model discharge workflow is to complete the Daily Documentation form and then complete the SLP Outpatient Discharge Summary or SLP Inpatient Discharge Summary form.
 - Open the **Problem List**, **SLP Long** and **Short-Term Goal** sections to pull in the previous documentation.
 - Complete the **Cognitive Measures**, **Education**, and **Discharge Summary** sections.



NOTE:

The new SLP Outpatient Discharge Summary and SLP Inpatient Discharge Summary forms do not contain documentation for charging. If this form is completed and the patient is seen on the day of discharge, the Daily Documentation form MUST also be documented so charges can be captured.

Option 2:

- Patient **IS seen** on the day of discharge:
 - Complete the SLP Outpatient Treatment Discharge Summary or the SLP Inpatient Treatment Discharge Summary form.
- Patient is **NOT seen** on the day of discharge:
 - Complete the SLP Outpatient Discharge Summary or the SLP Inpatient Discharge Summary form.